

Shri Vasantrao Naik Arts & Amarsing Naik Commerce College, Mangrulpir - 444403 Dist. Washim

(Affiliated to Sant Gadge Baba Amravati University, Amravati)

Phon. No. 07253-260432 E-mail Id: - <u>vnancollegemangrulpir@gmail.com</u>

Website: - vnancollege.ac.in

Fax No.07253-261222

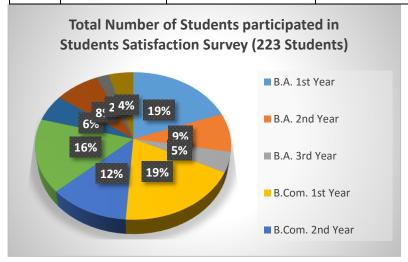
Metric No. 2.7.1 Result of Student Satisfaction Survey Academic Year 2021-22

A Student Satisfaction Survey was conducted by the institution through Google Forms. There was an intention to know the level of satisfaction of students towards various activities undertaken and facilities provided by the college. Out of the all students, 223 were participated in the online survey. The results of the same are as follows:

1. Total Number of Students participated in Students Satisfaction Survey - 223.

The class -wise representation of the students was as below:

Sr. No.	Class	Number of Students	Percentage of	
		Participated in Survey	students.	
1.	B.A. 1 st Year	43	19.28	
2.	B.A. 2 nd Year	19	8.52	
3.	B.A. 3 rd Year	10	4.48	
4.	B.Com. 1 st Year	42	18.83	
5.	B.Com. 2 nd Year	27	12.11	
6.	B.Com. 3 rd Year	36	16.14	
7.	M.A. (Marathi)	13	5.83	
7.	1 st Year			
8.	M.A. (Marathi) 2 nd Year	18	8.07	
0.		10		
9.	M.Com.1 st Year	05	2.24	
10.	M.Com.2 nd Year	10	4.48	
	Total	223		



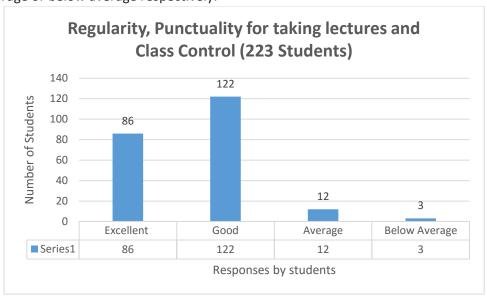




2. Regularity, Punctuality for taking lectures and Class Control.

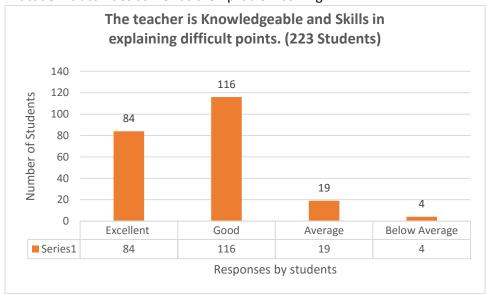
The institution always enforce teachers and students to conduct and to attend the lectures on proper time. The result of which can be seen in the feedback given by the student about regularity, punctuality for taking lectures and class control.

Out of total students 38.57% says that regularity, punctuality for taking lectures and class control, is excellent. Whereas 54.71% students said, it was good. Only 5.38% and merely 1.35% students have replied that the regularity and punctuality of teachers was average or below average respectively.



3. The teacher is Knowledgeable and Skills in explaining difficult points.

Students' responses says that the teachers of the college have adequate knowledge and skills to teach the subject as well as explaining the difficult points. Very few students replied that teachers' knowledge is below average. The institute is asking teachers to satisfy the students in academic activities as well as their problem solving.

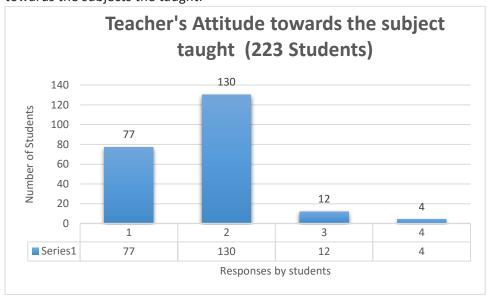






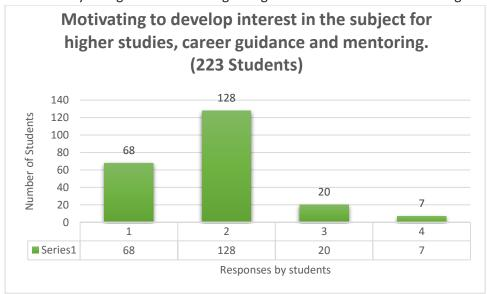
4. Teacher's Attitude towards the subject taught and Cares about the students and to solve their difficulties

As per the reply of teachers, Teachers has good attitude towards the subjects being taught. It is found that 27.80% students, also replied that teachers are excellent to solve the difficulties and cares the students. 55.61% students are of the same opinion with an answer as good. Only 2.24% students are saying that their teacher's attitude is not good towards the subjects the taught.



5. Motivating to develop interest in the subject for higher studies, career guidance and mentoring.

Teachers play an important role in developing the interest of students in the subjects towards higher studies. While replying to this questions 30.49% and 57.40% students respectively said that their teachers are excellent and good at motivating them for higher studies. They also guide students regarding career selection and mentoring etc.

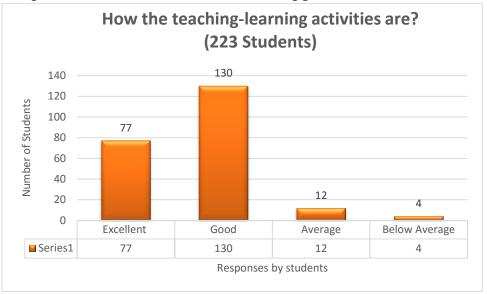






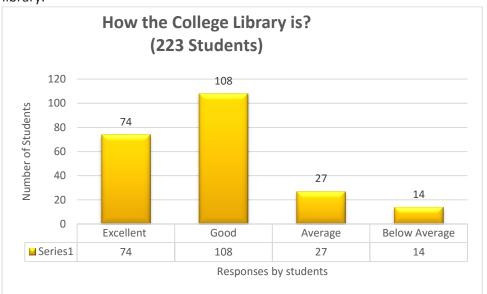
6. How the teaching-learning activities are?

According to 34.53% students, teaching learning activities in the college are excellent. Beyond this 58.30% students also say that, teaching learning activities are good in the college. So it can be said that teachers are taking good efforts.



7. How the College Library is? And facilities provided in library along with books?

Only 12.11% and 6.28% students have replied that the college library and facilities provided by library are average and below average respectively. The library administration and college administration will take efforts to provide better things to students through library.

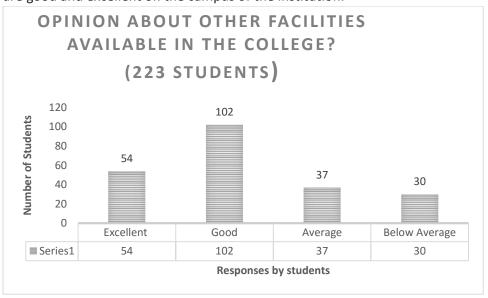






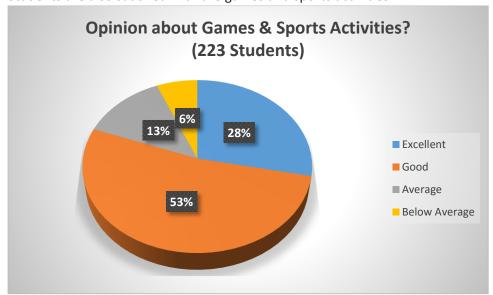
8. Opinion about other facilities available in the College? i.e. Drinking Water, Toilets, Canteen, Parking etc.

Only 13.47% students are not satisfied with the other facilities available on the campus. Whereas 16.59% students say that the facilities like drinking water, toilets, canteen and parking lots etc. are of average quality. But a majority of students say that these facilities are good and excellent on the campus of the institution.



9. Opinion about Games & Sports Activities?

Students are also satisfied with the games and sports activities.

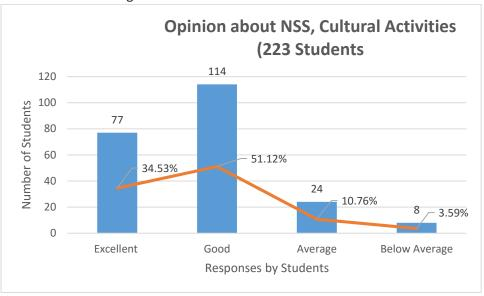






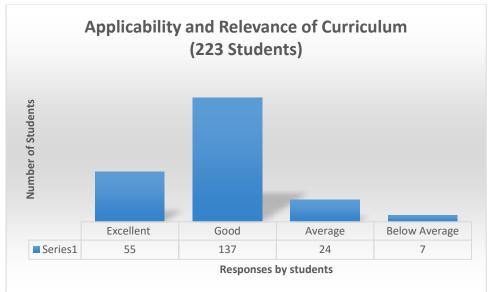
10. Opinion about NSS, Cultural Activities and other Extra-Curricular Activities?

Students are also satisfied with the NSS, Cultural Activities and other Extra-Curricular activities. 34.53% and 51.12% students are saying that these activities are good and excellent in the college.



11. Applicability and relevance Curriculum / Syllabus to real life situations & local developmental needs?

Applicability and relevance of curriculum / syllabus to real life situation & local developmental needs is also fair as per the reply of students. Out of total students 137 students i.e. 61.43% said that curriculum is useful towards real life situations.

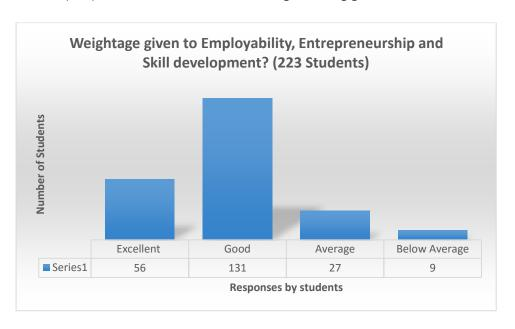






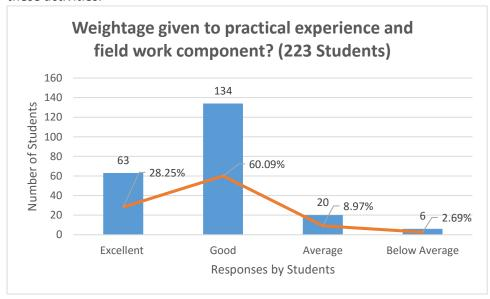
12. Weightage given to Employability, Entrepreneurship and Skill development?

The institution always organize skill development activities for students. It is also attempting to organize some activities related to employment and entrepreneurship. 58.74% (131) students admire that the college is doing good in this area of work.



13. Weightage given to practical experience and field work component?

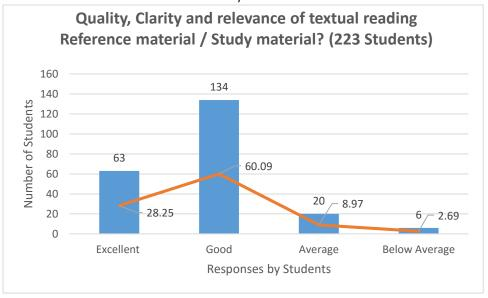
Field work, industrial visits and visits to historical places are regularly. Project Report activity is also undertaken for B.Com. Students regularly. So, students are satisfied with these activities.





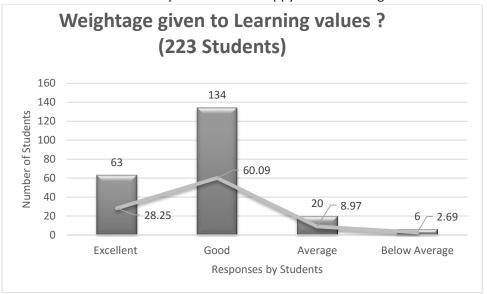


14. Quality, Clarity and relevance of textual reading / Reference material / Study material? Students are also satisfied on the textual reading material, reference material, study materials and books issued from library.



15. Weightage given to Learning values (in terms of knowledge, concepts, manual skills, analytical abilities and broadening perspectives)

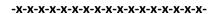
Out of 223 respondent students, 134 (60.09%) students giving answer as 'good' are satisfied with the values taught to them. Whereas 63 (28.25%) students replied with 'excellent' are also well fully satisfied and happy with the things delivered to them.



16. Valuable suggestion given by students:

Following suggestions were made by the students of college.

- 1. Information technology related facilities should be made available.
- 2. New books should be purchased for library and the number of issued books from library must be increased for students.
- 3. More number of teachers should be available there for teaching.
- 4. Number of skill development activities should be increased.







Shri V. N. Arts & A. N. Commerce College, Mangrulpir Dist. Washim

	Students Satisfaction Survey
	Form to be filled by students.
	-: Academic Year 2021-22 :-
* ļ	ndicates required question
1.	Email *
	विद्यार्थ्यांनी शिक्षक व अध्ययन कार्य याबद्दल प्रतिसाद नोंदविण्याचे प्रपत्र
7	महाविद्यालयातील शिक्षक, अध्ययन कार्य, अभ्यासक्रम याबाबत विद्यार्थ्यांचे मत जाणून घेण्याकरिता अंतर्गत गुणवत्ता हमी कक्षाद्वारे (IQAC) द्वारे तयार करण्यात आला आहे. विद्यार्थ्यांनी योग्य त्या पर्यायासमोर टिक करावे.
2.	Name of the Student *

3.	Class *
	Mark only one oval.
	B.A. 1 Year
	B.A. 2 Year
	B.A. 3 Year
	B.Com. 1 Year
	B.Com. 2 Year
	B.Com. 3 Year
	M.Com. 1 Year
	M.Com. 2 Year
	M.A. Marathi 1 Year
	M.A. Marathi 2 Year
4.	1. Regularity, Punctuality for taking lectures and Class Control. * Mark only one oval. Excellent Good Average Below Average
5.	2. The teacher is Knowledgeable and Skills in explaining difficult points. * Mark only one oval.
	Excellent
	Good
	Average
	Below average

6.	3. Teacher's Attitude towards the subject taught and Cares about the students and to solve their difficulties	*			
	Mark only one oval.				
	Excellent				
	Good				
	Average				
	Below Average				
7.	4. Motivating to develop interest in the subject for higher studies, career guidance and mentoring.	*			
	Mark only one oval.				
	Excellent				
	Good				
	Average				
	Below Average				
	विद्यार्थ्यांनी महाविद्यालयाबद्दल प्रतिसाद नोंदविण्याचे प्रपत्र				
Fe	Feedback about College				
8.	1. How the teaching-learning activities are? *				
0.					
	Mark only one oval.				
	Excellent				
	Good				
Average					
	Below Average				

2. How the College Library is? and facilities provided in library along w books>		
	Mark only one oval.	
	Excellent	
	Good	
	Average	
	Below Average	
10.	3. Opinion about other facilities available in the College? i.e. Drinking Water, Toilets, Canteen, Parking etc.	*
	Mark only one oval.	
	Excellent	
	Good	
	Average	
	Below Average	
11.	4. Opinion about Games & Sports Activities? *	
	Mark only one oval.	
	Excellent	
	Good	
	Average	
	Below Average	

12.	5. Opinion about NSS, Cultural Activites and other Extra-Curricular Activities? *			
	Mark only one oval.			
	Excellent			
	Good			
	Average			
	Below Average			
	विद्यार्थ्यांनी अभ्यासक्रमाबद्दल प्रतिसाद नोंदविण्याचे प्रपत्र			
Fee	edback About Curriculum / Syllabus			
13.	Applicability and relevance Curriculum / Syllabus to real life situations & * local developmental needs			
	Mark only one oval.			
	Excellent			
	Good			
	Average			
	Below Average			
14.	2. Weightage given to Employability, Entrepreneurship and Skill development? *			
	Mark only one oval.			
	Excellent			
	Good			
	Average			
	Below Average			

15.	3. Weightage given to practical experience and field work component? *			
	Mark only one oval.			
	Excellent			
	Good			
	Average			
	Below Average			
16.	4. Quality, Clarity and relevance of textual reading / Reference material / Study material?	*		
	Mark only one oval.			
	Excellent			
	Good			
	Average			
	Below Average			
17.	5. Weightage given to Learning values (in terms of knowledge,concepts,	*		
	manual skills, analytical abilities and broadening perspectives)			
	Mark only one oval.			
	Excellent			
	Good			
	Average			
	Below Average			

18.	Please give your valuable suggestions here. कृपया आपल्या सूचना येथे नोंदवा.		

This content is neither created nor endorsed by Google.

Google Forms